

AOZ8S204BLS-30

Single Channel Bidirectional 0.15pF TVS Diode

General Description

The AOZ8S204BLS-30 is a single channel transient voltage suppressor designed to protect high speed data lines such as USB4.0, TBT4 from damaging ESD events.

The AOZ8S204BLS-30 provides a ultra low capacitance of 0.15pF, high allowable reverse working voltage up to 30V and low insertion loss providing greater signal integrity making it ideally suited for super speed data transmission applications in mobile and computing Type-C applications.

The AOZ8S204BLS-30 comes in a RoHS compliant and Halogen Free 0.6 mm x 0.3 mm x 0.3 mm package and is rated for -40° C to $+125^{\circ}$ C junction temperature range.

Features

- ESD protection for high-speed data lines:
 - IEC 61000 4-2, ESD immunity:
 - Air discharge: ±20 kV
 - Contact Discharge: ±20 kV
 - IEC 61000-4-5 (Lightning) 8.5 A (8/20 μs)
 - IEC 61000-4-4 EFT (5/50 ns): 40 A
 - Human Body Mode: ±8 kV
- Bidirectional TVS
- Low capacitance: 0.15 pF
- Low clamping voltage
- Operating voltage: 30 V

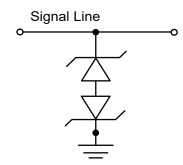
Applications

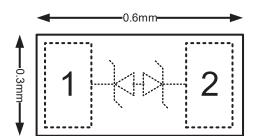
- USB 4, Thunderbolt 4, PCI Express
- Mobile Phone
- Notebook computers



Typical Application









Ordering Information

Part Number	Ambient Temperature Range	Package	Environmental	
AOZ8S204BLS-30	-40°C to +125°C	WLCSP0.6x0.3-2	Green Product	



AOS products are offered in packages with Pb-free plating and compliant to RoHS standards. Please visit https://aosmd.com/sites/default/files/media/AOSGreenPolicy.pdf for additional information.

Absolute Maximum Ratings

Exceeding the Absolute Maximum Ratings may damage the device.

Parameter	Rating
Any Pin to Pin	30 V
Peak Pulse Current (I_{PP}), $t_P = 8/20 \ \mu s$	8.5 A
Peak Pulse Power (P_{PP}), $t_P = 8/20 \ \mu s$	55 W
Storage Temperature (T _S)	-65°C to +150°C
ESD Rating per IEC61000-4-2, Contact ⁽¹⁾	±20 kV
ESD Rating per IEC61000-4-2, Air ⁽¹⁾	±20 kV
ESD Rating per Human Body Mode ⁽²⁾	±8 kV

Notes:

1. IEC 61000-4-2 discharge with $C_{\text{Discharge}}$ = 150 pF, $R_{\text{Discharge}}$ = 330 $\Omega.$

2. Human Body Discharge per MIL-STD-883, Method 3015 C_{Discharge} = 100 pF, R_Discharge = 1.5 k Ω

Maximum Operating Ratings

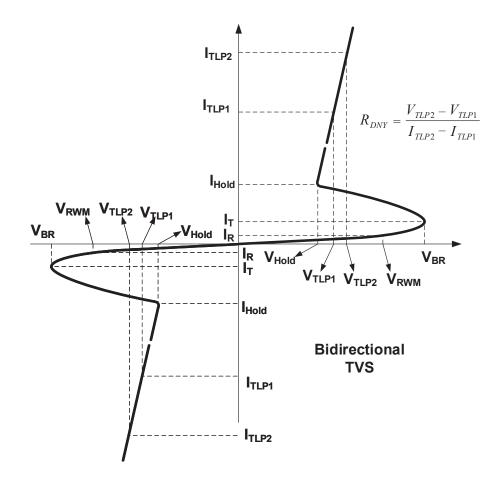
The device is not guaranteed to operate beyond the Maximum Operating Conditions.

Parameter	Rating		
Junction Temperature (T _J)	-40 °C to +125 °C		



Electrical Characteristics

 $T_A = 25^{\circ}C$, unless otherwise noted. Any Pin to Pin.



Symbol	Parameter	Conditions	Min	Тур	Max	Units
VRWM	Reverse Working Voltage				30	V
V _{BR}	Reverse Breakdown Voltage	I _T = 100 μA	33	36	40	V
IR	Reverse Leakage Current	Max. V _{RWM}		1	100	nA
V _{CL}	Clamping Voltage ⁽³⁾⁽⁴⁾ (100 ns Transmission Line Pulse)	I _{TLP} = 1 A		2.8		V
		I _{TLP} = 16 A		5.8		
R _{DNY}	Dynamic Resistance ^{(3) (4)}	I _{TLP} = 1A to 16 A		0.2		Ω
V _{CL}	Clamping Voltage ⁽³⁾ (IEC61000-4-5, 8/20 μs)	I _{PP} = 2 A		3.8		- V
		I _{PP} = 8.5 A		6.8		
CJ	Junction Capacitance	V _{I/O} = 0 V, f = 1MHz		0.15	0.195	pF

Notes:

3. These specifications are guaranteed by design and characterization.

4. Measurements performed using a 100ns Transmission Line Pulse (TLP) system.

-20

5

6

7

8

9

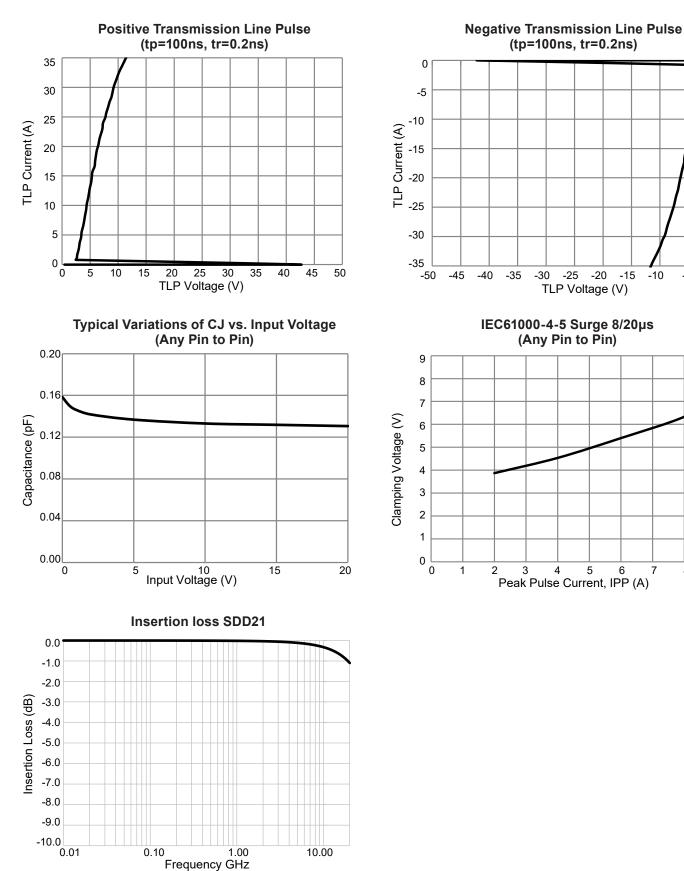
-15

-10

-5

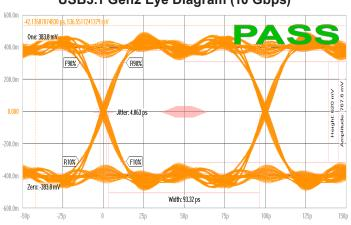
0

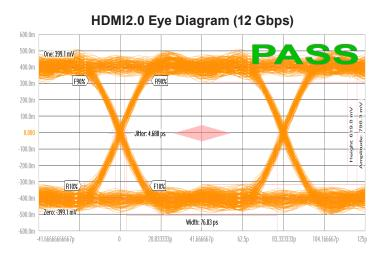
Typical Performance Characteristics



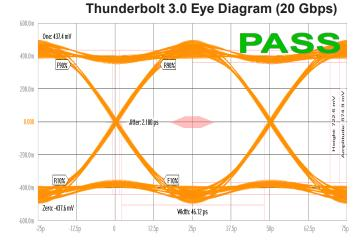


Typical Characteristics (continued)





USB3.1 Gen2 Eye Diagram (10 Gbps)





LEGAL DISCLAIMER

Applications or uses as critical components in life support devices or systems are not authorized. Alpha and Omega Semiconductor does not assume any liability arising out of such applications or uses of its products. AOS reserves the right to make changes to product specifications without notice. It is the responsibility of the customer to evaluate suitability of the product for their intended application. Customer shall comply with applicable legal requirements, including all applicable export control rules, regulations and limitations.

AOS's products are provided subject to AOS's terms and conditions of sale which are set forth at: http://www.aosmd.com/terms_and_conditions_of_sale

LIFE SUPPORT POLICY

ALPHA AND OMEGA SEMICONDUCTOR PRODUCTS ARE NOT AUTHORIZED FOR USE AS CRITICAL COMPONENTS IN LIFE SUPPORT DEVICES OR SYSTEMS.

As used herein:

1. Life support devices or systems are devices or systems which, (a) are intended for surgical implant into the body or (b) support or sustain life, and (c) whose failure to perform when properly used in accordance with instructions for use provided in the labeling, can be reasonably expected to result in a significant injury of the user. 2. A critical component in any component of a life support, device, or system whose failure to perform can be reasonably expected to cause the failure of the life support device or system, or to affect its safety or effectiveness.