

AOZ8S325UDS-40

1-Channel Unidirectional Low Capacitance TVS

## **General Description**

The AOZ8S325UDS-40 is a 1-channel unidirectional low capacitance transient voltage suppressor designed to protect data lines from damaging ESD or surge events.

The device incorporates one unidirectional TVS diode in single package. During transient conditions, the unidirectional diodes direct the transient to ground.

The AOZ8S325UDS-40 provides a typical capacitance of 0.7pF and low clamping voltage making it ideally suited for data transmission protection in mobile and computing devices.

The AOZ8S325UDS-40 comes in a RoHS compliant and Halogen Free 1.0mm x 0.6mm package and is rated for

-40 °C to +125°C junction temperature range

### Features

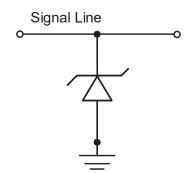
- IEC 61000-4-2, ESD immunity
  - Air discharge: ±8 kV
  - Contact discharge: ±8 kV
  - IEC61000-4-5, Surge immunity (8/20 µs): 1.5 A
  - IEC61000-4-4 (EFT, 5/50ns) 40A
- Unidirectional TVS
- Ultra Low capacitance: 0.8 pF
- Reverse Working voltage: 40 V

### **Applications**

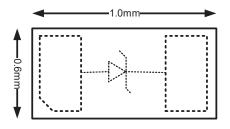
- Data lines
- Notebook computers
- Portable devices
- Digital cameras



### **Typical Applications**



# **Pin Configuration**



(Top View)



### **Ordering Information**

Part Number Ambient Temperature Range		Package	Environmental	
AOZ8S325UDS-40	-40°C to +125°C	DFN1.0x0.6-2L	Green Product	



AOS products are offered in packages with Pb-free plating and compliant to RoHS standards. Please visit www.aosmd.com/media/AOSGreenPolicy.pdf for additional information.

### **Absolute Maximum Ratings**

Exceeding the Absolute Maximum Ratings may damage the device.

Parameter	Rating
Storage Temperature (T <sub>S</sub> )	-65°C to +150°C
ESD Rating per IEC61000-4-2, Contact <sup>(1)</sup>	±8 kV
ESD Rating per IEC61000-4-2, Air <sup>(1)</sup>	±8 kV
8/20μs Surge IEC61000-4-5 Peak Pulse Current	1.5 A
EFT Rating IEC61000-4-4 (5/50ns)	40 A
ESD Rating per Human Body Mode (HBM) (2)	±8 kV

#### Notes:

1. IEC 61000-4-2 discharge with C<sub>Discharge</sub> = 150 pF, R<sub>Discharge</sub> = 330  $\Omega$ .

2. Human Body Discharge per MIL-STD-883, Method 3015 CDischarge = 100 pF, RDischarge =  $1.5 \text{ k}\Omega$ 

## **Maximum Operating Ratings**

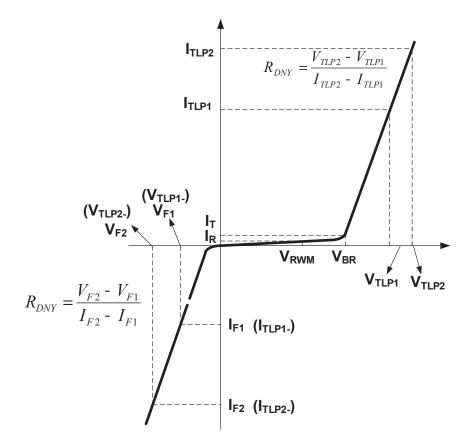
The device is not guaranteed to operate beyond the Maximum Operating Conditions.

Parameter	Rating		
Junction Temperature (T <sub>J</sub> )	-40 °C to +125 °C		



### **Electrical Characteristics**

 $T_A = 25^{\circ}C$ , unless otherwise specified. Pin 1 as Ground.



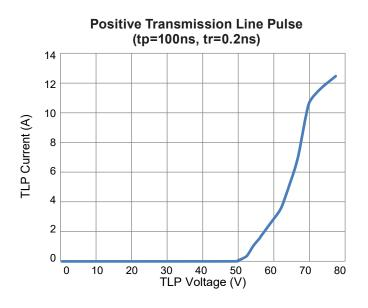
Symbol	Parameter	Conditions	Min	Тур	Max	Units
V <sub>RWM</sub>	Reverse Working Voltage	Pin 1 as Ground			40	V
V <sub>BR</sub>	Reverse Breakdown Voltage	I <sub>T</sub> = 1mA	43	49	56	
IR	Reverse Leakage Current	Max. V <sub>RWM</sub>		1	100	nA
VF	Forward Bias Voltage	I <sub>T</sub> =15mA		0.9		
V <sub>CL</sub>	Clamping Voltage <sup>(3)(4)</sup> (100 ns Transmission Line Pulse)	I <sub>TLP</sub> = 1 A		51		V
		I <sub>TLP</sub> = 10 A		70		
V <sub>CL</sub>	Clamping Voltage <sup>(3)</sup> (IEC61000-4-5, 8/20 μs)	I <sub>PP</sub> = 1.5 A		61		
CJ	Junction Capacitance	V <sub>I/O</sub> = 0V, f = 1MHz		0.8	1.2	pF

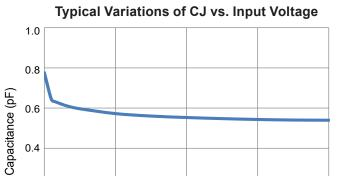
#### Notes:

3. These specifications are guaranteed by design and characterization.

4. Measurements performed using a 100ns Transmission Line Pulse (TLP) system.

# **Typical Performance Characteristics**



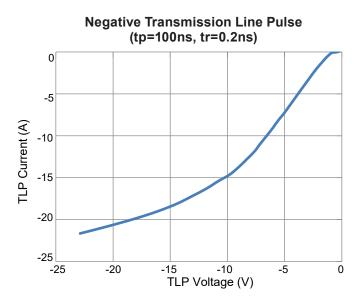


20 Input Voltage (V)

30

40

10



0.4

0.2

0.0

0



#### LEGAL DISCLAIMER

Applications or uses as critical components in life support devices or systems are not authorized. Alpha and Omega Semiconductor does not assume any liability arising out of such applications or uses of its products. AOS reserves the right to make changes to product specifications without notice. It is the responsibility of the customer to evaluate suitability of the product for their intended application. Customer shall comply with applicable legal requirements, including all applicable export control rules, regulations and limitations.

AOS' products are provided subject to AOS' terms and conditions of sale which are set forth at: http://www.aosmd.com/terms\_and\_conditions\_of\_sale

#### LIFE SUPPORT POLICY

ALPHA AND OMEGA SEMICONDUCTOR PRODUCTS ARE NOT AUTHORIZED FOR USE AS CRITICAL COMPONENTS IN LIFE SUPPORT DEVICES OR SYSTEMS.

As used herein:

1. Life support devices or systems are devices or systems which, (a) are intended for surgical implant into the body or (b) support or sustain life, and (c) whose failure to perform when properly used in accordance with instructions for use provided in the labeling, can be reasonably expected to result in a significant injury of the user. 2. A critical component in any component of a life support, device, or system whose failure to perform can be reasonably expected to cause the failure of the life support device or system, or to affect its safety or effectiveness.