

AOZ8S501BDS-05

1-Channel Bidirectional High-Surge TVS

General Description

The AOZ8S501BDS-05 is a 1-channel bidirectional high surge transient voltage suppressor designed to protect data lines such as audio line and power rail from damaging ESD or surge events.

This device incorporates two unidirectional TVS diodes in a single package. During transient conditions, the bidirectional diodes direct the transient to either the positive side of the power supply line or to ground.

The AOZ8S501BDS-05 provides a typical capacitance of 35 pF and low clamping voltage making it ideally suited for data transmission protection in mobile and computing devices.

The AOZ8S501BDS-05 comes in a RoHS compliant and Halogen Free 1.0mm × 0.6mm × 0.5mm package and is rated for -40°C to +125°C junction temperature range.

Features

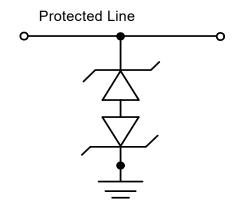
- IEC 61000-4-2, ESD immunity:
 - Air discharge: ±30kV
 - Contact discharge: ±30kV
- IEC 61000-4-5, Surge immunity (8/20 μs): 20A
- IEC 61000-4-4 (EFT, 5/50ns): 40A
- Human Body Mode (HBM): ±8kV
- Junction Capacitance: 35 pF
- Low clamping voltage
- Reverse Working Voltage: 5V

Applications

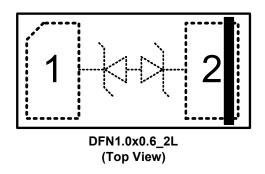
- Audio Lines
- General Purpose
- Mobile Phone
- Notebook computers



Typical Application



Pin Configuration





Ordering Information

Part Number Ambient Temperature Range		Package	Environmental	
AOZ8S501BDS-05	-40°C to +125°C	DFN1.0×0.6-2L	Green Product	



AOS Green Products use reduced levels of Halogens, and are also RoHS compliant.

Absolute Maximum Ratings

Exceeding the Absolute Maximum ratings may damage the device.

Parameter	Rating		
Storage Temperature (T _S)	-65 °C to +150°C		
ESD Rating per IEC61000-4-2, contact ⁽¹⁾	±30 kV		
ESD Rating per IEC61000-4-2, air ⁽¹⁾	±30 kV		
8/20μs Surge IEC61000-4-5 Peak Pulse Current	± 20 A		
EFT Rating per IEC61000-4-4 (5/50ns)	40 A		
ESD Rating per Human Body Mode (HBM)	±8 kV		

Notes:

1. IEC 61000-4-2 discharge with C_Discharge = 150pF, R_Discharge = 330 Ω .

Maximum Operating Ratings

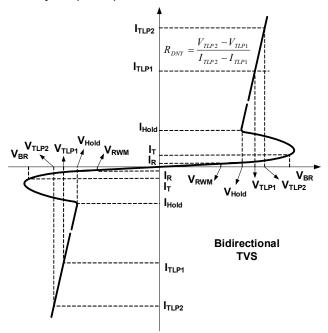
Parameter	Rating	
Junction Temperature (T _J)	-40°C to +125°C	

Rev. 2.0 February 2021 **www.aosmd.com** Page 2 of 5



Electrical Characteristics

 T_A = 25°C unless otherwise specified. Any I/O pin to pin.



Symbol	Parameter	Conditions	Min	Тур	Max	Unit	
V_{RWM}	Reverse Working Voltage				5	V	
V_{BR}	Reverse Breakdown Voltage	I _T = 1mA	5.7	7.5	9	V	
I _R	Reverse Leakage Current	V _T =Max. V _{RWM}		1	100	nA	
V _{HOLD}	Hold Voltage of Snapback ⁽²⁾	I _T = 100mA	5.5				
V _{CL}	Clamping Voltage ⁽²⁾ 100ns Transmission Line Pulse	I _{TLP} =1A I _{TLP} =16A I _{TLP} =30A		6.5 7.5 8.5	7.5 8.5 9.5	V	
	Clamping Voltage ⁽²⁾ IEC61000-4-5 Surge 8/20μs	I _{PP} =2A I _{PP} =20A		7 11	8.5 11.5		
CJ	Junction Capacitance ⁽²⁾	V _{I/O} = 0V, f = 1MHz		35		pF	

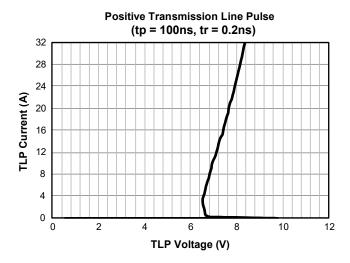
Notes:

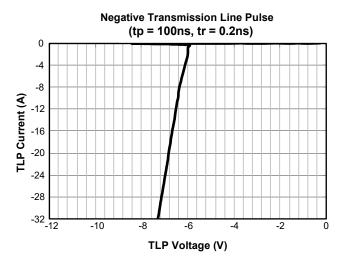
2. These specifications are guaranteed by design and characterization.

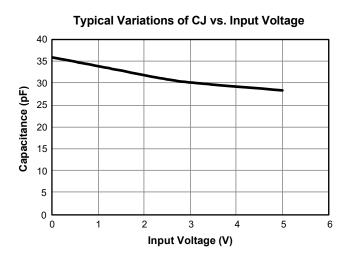
Rev. 2.0 February 2021 **www.aosmd.com** Page 3 of 5

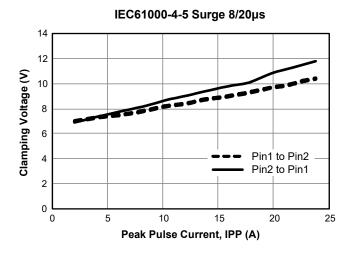


Typical Characteristics









Rev. 2.0 February 2021 **www.aosmd.com** Page 4 of 5



LEGAL DISCLAIMER

Applications or uses as critical components in life support devices or systems are not authorized. AOS does not assume any liability arising out of such applications or uses of its products. AOS reserves the right to make changes to product specifications without notice. It is the responsibility of the customer to evaluate suitability of the product for their intended application. Customer shall comply with applicable legal requirements, including all applicable export control rules, regulations and limitations.

AOS' products are provided subject to AOS' terms and conditions of sale which are set forth at: http://www.aosmd.com/terms and conditions of sale

LIFE SUPPORT POLICY

ALPHA AND OMEGA SEMICONDUCTOR PRODUCTS ARE NOT AUTHORIZED FOR USE AS CRITICAL COMPONENTS IN LIFE SUPPORT DEVICES OR SYSTEMS.

As used herein:

- 1. Life support devices or systems are devices or systems which, (a) are intended for surgical implant into the body or (b) support or sustain life, and (c) whose failure to perform when properly used in accordance with instructions for use provided in the labeling, can be reasonably expected to result in a significant injury of the user.
- 2. A critical component in any component of a life support, device, or system whose failure to perform can be reasonably expected to cause the failure of the life support device or system, or to affect its safety or effectiveness.