

# AOZ8S503BDS-05

1-Channel Bidirectional TVS

### **General Description**

The AOZ8S503BDS-05 is a 1-channel bidirectional high surge transient voltage suppressor designed to protect data lines such as audio line and power rail from damaging ESD or surge events.

This device incorporates two unidirectional TVS diodes in a single package. During transient conditions, the bidirectional diodes direct the transient to either the positive side of the power supply line or to ground.

The AOZ8S503BDS-05 provides a typical capacitance of 9 pF and low clamping voltage making it ideally suited for data transmission protection in mobile and computing devices.

The AOZ8S503BDS-05 comes in a RoHS compliant and Halogen Free 0.6mm × 0.3mm package and is rated for -40°C to +125°C junction temperature range.

### **Features**

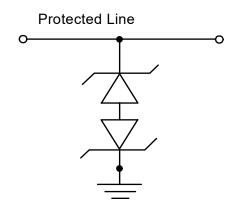
- IEC 61000-4-2, ESD immunity:
  - Air discharge: ±30kV
  - Contact discharge: ±30kV
- IEC 61000-4-5, Surge immunity (8/20 μs): 7A
- IEC 61000-4-4 (EFT, 5/50ns): 40A
- Human Body Mode (HBM): ±8kV
- Junction Capacitance: 9 pF
- Low clamping voltage
- Reverse Working Voltage: 5V

### **Applications**

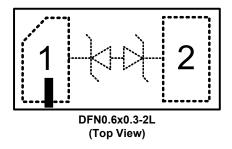
- Audio Lines
- General Purpose
- Mobile Phone
- Notebook computers



# **Typical Application**



# **Pin Configuration**





# **Ordering Information**

Part Number Ambient Temperature Range		Package	Environmental	
AOZ8S503BDS-05	-40°C to +125°C	DFN0.6×0.3-2L	Green Product	



AOS Green Products use reduced levels of Halogens, and are also RoHS compliant. Please visit <a href="http://www.aosmd.com/media/AOSGreenPolicy.pdf">http://www.aosmd.com/media/AOSGreenPolicy.pdf</a> for additional information.

### **Absolute Maximum Ratings**

Exceeding the Absolute Maximum ratings may damage the device.

Parameter	Rating		
Storage Temperature (T <sub>S</sub> )	-65 °C to +150°C		
ESD Rating per IEC61000-4-2, contact <sup>(1)</sup>	±30 kV		
ESD Rating per IEC61000-4-2, air <sup>(1)</sup>	±30 kV		
8/20μs Surge IEC61000-4-5 Peak Pulse Current	± 7 A		
EFT Rating per IEC61000-4-4 (5/50ns)	40 A		
ESD Rating per Human Body Mode (HBM)	±8 kV		

#### Note

1. IEC 61000-4-2 discharge with C $_{\rm Discharge}$  = 150pF, R $_{\rm Discharge}$  = 330 $\Omega$ .

### **Maximum Operating Ratings**

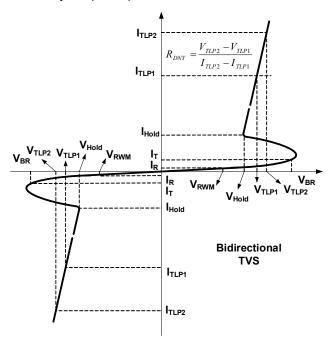
Parameter	Rating		
Junction Temperature (T <sub>J</sub> )	-40°C to +125°C		

Rev. 2.0 December 2020 **www.aosmd.com** Page 2 of 5



### **Electrical Characteristics**

 $T_A$ = 25°C unless otherwise specified. Any I/O pin to pin.



Symbol	Parameter	Conditions	Min	Тур	Max	Unit
V <sub>RWM</sub>	Reverse Working Voltage				5	V
$V_{BR}$	Reverse Breakdown Voltage	I <sub>T</sub> = 1mA	6.5	7.5	9.5	v
I <sub>R</sub>	Reverse Leakage Current	V <sub>T</sub> =Max. V <sub>RWM</sub>		1	100	nA
V <sub>HOLD</sub>	Hold Voltage of Snapback <sup>(2)</sup>	I <sub>T</sub> = 100mA	6			
V <sub>CL</sub>	Clamping Voltage <sup>(2)</sup> 100ns Transmission Line Pulse	I <sub>TLP</sub> =1A I <sub>TLP</sub> =16A I <sub>TLP</sub> =30A		6.5 9 11.5		V
	Clamping Voltage <sup>(2)</sup> IEC61000-4-5 Surge 8/20μs	I <sub>PP</sub> =2A I <sub>PP</sub> =7A		7 9		
CJ	Junction Capacitance <sup>(2)</sup>	V <sub>I/O</sub> = 0V, f = 1MHz		9		pF

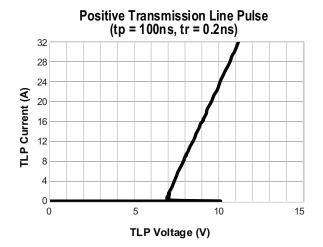
### Note:

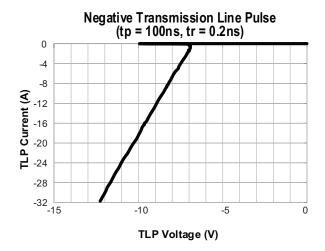
2. These specifications are guaranteed by design and characterization.

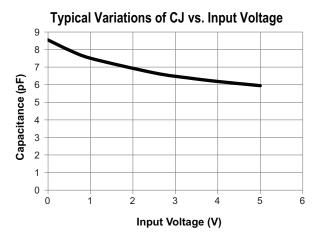
Rev. 2.0 December 2020 **www.aosmd.com** Page 3 of 5

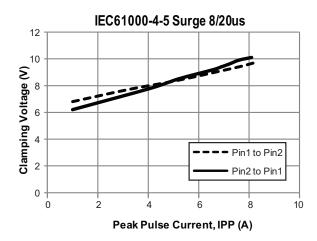


# **Typical Characteristics**











### **LEGAL DISCLAIMER**

Applications or uses as critical components in life support devices or systems are not authorized. AOS does not assume any liability arising out of such applications or uses of its products. AOS reserves the right to make changes to product specifications without notice. It is the responsibility of the customer to evaluate suitability of the product for their intended application. Customer shall comply with applicable legal requirements, including all applicable export control rules, regulations and limitations.

AOS' products are provided subject to AOS' terms and conditions of sale which are set forth at: <a href="http://www.aosmd.com/terms">http://www.aosmd.com/terms</a> and conditions of sale

### LIFE SUPPORT POLICY

ALPHA AND OMEGA SEMICONDUCTOR PRODUCTS ARE NOT AUTHORIZED FOR USE AS CRITICAL COMPONENTS IN LIFE SUPPORT DEVICES OR SYSTEMS.

As used herein:

- 1. Life support devices or systems are devices or systems which, (a) are intended for surgical implant into the body or (b) support or sustain life, and (c) whose failure to perform when properly used in accordance with instructions for use provided in the labeling, can be reasonably expected to result in a significant injury of the user.
- 2. A critical component in any component of a life support, device, or system whose failure to perform can be reasonably expected to cause the failure of the life support device or system, or to affect its safety or effectiveness.